SCULLY

OUTDOOR DESIGNS

SCULLY OUTDOOR DESIGNS



APPROVED CONTRACTOR TO



Local Government Procurement Approved Contractor



Prequalified Contractor Under NSW Scheme SCM0256



NSW Government Schools Vendor ID: 0100128303



Preferred Supplier Sydney Catholic Schools Archdiocese of Sydney

PROUD SUPPORTER OF



Parks and Leisure Australia







Scully Outdoor Designs have been supplying an extensive range of highest quality outdoor furniture, shades, shelters and outdoor infrastructure since 1994. We work together with our clients to create and deliver solutions that ensure long-term quality outcomes.

Scully Outdoor Designs has many long-term relationships that have been built on trust and reliability. We are experts in designing and creating working spaces that excel in both form and function. This is backed by our impeccable manufacturing, construction and installation standards developed over the last 30 years.

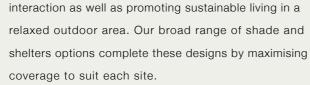
OUR CLIENTS INCLUDE SCHOOLS UNIVERSITIES COUNCILS AQUATIC CENTRES CHILD CARE CENTRES AGED CARE HOMES NATIONAL PARKS CEMETERIES


CONTENTS	
SCULLY OUTDOOR DESIGNS	1
STREET & PARKS	4
SCHOOLS & EDUCATION	20
SHADE & SHELTER	30
LANDSCAPING	38
CONCEPTS TO COMPLETION	44






Our extensive range of designs and products gives us the capacity to design and install a complete transformation of open spaces-being mindful that our designs can improve children's health, social













CONROD RANGE



The Conrod Range is available in:

- Recycled Plastiwood Slats
- Powder Coated Aluminium Slats

Range consists of settings, seats and benches.

Powder Coated Steel Frame - Client to select colour.

INSTALLATION:

Bolt down or inground.

















MADDOX RANGE







The Maddox Range is available in:

· Recycled Plastiwood Slats

Powder Coated Steel Frame - Client to select colour.

Available in 2 styles of wheelchair accessible designs

INSTALLATION:
Bolt down.

NEWPORT RANGE





The Newport Range is available in:

- · Recycled Plastiwood Slats
- Powder Coated Aluminium Slats

Powder Coated Steel Frame - Client to select colour.

Available in either Round or Square Platforms.

INSTALLATION:

Bolt down or inground.



ATLAS RANGE

The Atlas Range is available in:

- · Recycled Plastiwood slats
- Powder Coated
 Aluminium slats

Range consists of settings, seats and benches.

Powder Coated Steel Frame -

Client to select colour.

INSTALLATION:

Bolt down or inground.









SEVILLE RANGE





The Seville Range is available in:

- · Recycled Plastiwood slats
- Powder Coated
 Aluminium slats

Powder Coated Steel Frame - Client to select colour.

INSTALLATION:

Bolt down or inground.





TOLEDO RANGE

The Toledo Range is available in:

Powder Coated Round
 Steel tube

Cast Iron and Steel frames powder coated - Client to select colour.

Toledo Bin is available to match this range.

INSTALLATION:

Bolt down or inground.









CALIFORNIAN RANGE





The Californinan Range is available in:

· Perforated steel table top & seat pans

Powder Coated Steel Tube Frame - Client to select colour.

The Californian Range is available in round, square & rectangle settings as well as seats, benches, bins & planter boxes.





Bolt down or free standing.





SETTINGS RANGE















Our large range of settings are available in:

- Recycled Plastiwood slats
- · Powder Coated Aluminium slats
- · Camphor Wood Timber slats
- Perforated Steel Mesh Tops



Bolt down or inground.






SEATS RANGE
















Our large range of seats are available in:

- · Recycled Plastiwood slats
- · Camphor Wood Timber slats
- Perforated Steel Mesh tops

Just a small selection of our large range of designs available.

INSTALLATION:

Bolt down or inground.





BENCHES RANGE









Our large range of benches are available in:

- · Recycled Plastiwood slats
- · Camphor Wood Timber slats
- Perforated Steel Mesh tops

Just a small selection of our large range of designs available.

INSTALLATION:

Bolt down or inground.











BINS RANGE



18







Our large range of bins are available in:

- · Recycled Plastiwood slats
- · Powder Coated Aluminium slats
- · Camphor Wood Timber slats
- · Perforated Steel Mesh sides

INSTALLATION:

Bolt down or inground.







OUTDOOR CLASSROOMS







20

L.A.P.S. - LEARNING & PERFORMANCE SPACES




OUTDOOR CLASSROOMS AND L.A.P.S.

Our LEARNING & PERFORMANCE SPACES

offer an innovative and 'sustainable choice' area incorporating recycled plastic wood decking, seating, performance platforms, food gardens, as well as play areas featuring art installations. Designed to assist students in gaining knowledge and values of healthy sustainable living, and to encourage performance, drama and debating in a relaxed open space. Our design team is expert in designing and creating useful and enjoyable spaces from existing unused and unattractive spaces.





S.O.L.A. - STAFF OUTDOOR LUNCH ROOMS













S.O.L.A.'s can provide an ideal outdoor alternative to staff rooms, lunch rooms and meeting rooms.

Each space is designed to suit the school's environment and offer:

- · An extensive range of furniture options
- · Shade options
- Ground cover improvement options



YARNING CIRCLES







Turn that unused area into a valuable learning space that promotes cultural awareness of the traditional custodians of our land while celebrating our first nations people.

- · Used for traditional ceremonies.
- Hands on educational tool for teaching indigenous culture and foods.
- · Additional Outdoor Classroom Space.
- An excellent educational resource for both indigenous and non-indigenous students and teachers.

Shade Sails or Shelters can be added for protection from the elements.











NATURAL ACTIVITY CIRCUITS

This primary school concept is designed for encouraging young students to be physically active in a fun and natural environment within school grounds. It is used during school lunch and recess, as well as assisting before and after school carers by keeping kids in care, healthy and moving.

The shape of each circuit is installed to match the available space for each school. We can cater our design to suit any area available, small or large.

Our standard Natural Activity Circuit consists of:

- · Timber Bridges
- · Rubber Balance Logs
- · Rubber Domes
- · Rubber Animals
- Sandstone Stepping Stones













RUBBER PLAYGROUND RANGE



Enhance a natural area while at the same time reducing maintenance and adding a crucial element of safety.

Add a whole new dimension to your playground with moulded 2D & 3D animals and shapes.

Prefabricated from rubber and available in a range of standard colours.







RAISED SANDPITS & MISCELLANEOUS











SHADES & SHELTERS

TRIAX SHADE STRUCTURES







30





The Triax System is adaptable and an alternative option for waterproof shade.

The system allows two crossing pipes to be joined permanently, without welding.

With this system the tension of the membrane cover is not transmitted to the mounting points, instead being contained within the frame itself.

Unlike the traditional membrane covers, the structural integrity of existing buildings is not compromised by the addition of a Triax structure.

ROOF MATERIAL:

 Commercial Grade Reinforced PVC (100% UV Protection) OR Colorbond Roof

POSTS, FRAME AND CONNECTIONS:

- Galvanised Steel Framework (Powder Coated to Select Colour)
- 10 Year Structural Guarantee







SHELTERS













Our shelters are available in various roof shapes: Bow Over, Skillion, Apex and a range of styles. Transit Shelters, C.O.L.A.'s and Covered Walkways.

- Galvanised steel or aluminium supports
- Colorbond or PVC Roof







SHADE SAILS



Shade sails offer the ultimate in design flexibility and represent the most lightweight, cost-effective option for outdoor shelter.

- High quality commercial grade knitted shade cloth
- UV ratings above 95%
- Wide range of colours

Our fabric has impressive UV and shade results and can dramatically reduce the heat, glare and UV radiation of any outdoor area.

















UMBRELLAS









There is a range of different sizes and shapes available:

- · Square or Octagonal Shape
- 100% Acrylic / PVC coated polyester
- 99% Sun Blockout
- · Mould & Mildew Resistance
- Extensive range of colours











LANDSCAPING

LANDSCAPING

SYNTHETIC GRASS









Synthetic Grass is the perfect solution for:

- · Playgounds & Passive Areas
- Sports fields
- Courts
- · Cricket Pitches

Can cover existing asphalt and concrete, including playgrounds and stairs.





LANDSCAPING

LANDSCAPING

DECKING & SOFTFALL



Composite Decking has many benefits:

- No ongoing maintenance
- Choice of two textures
- Environmentally friendly recycled materials
- Great for raised areas including stages
- · Creates level area on uneven ground
- · Helps with drainage issues








Softfall is ideally suited for:

- Playgrounds that need Impact Attenuation
- · Outdoor play areas
- · High traffice areas needing low maintenance

Can be installed over existing concrete or Softfall rubber.

SANDSTONE LOGS & AMPITHEATRES





Sandstone Logs are the ideal solution for:

- · Tiered or stand alone seating
- · Retaining Walls
- · Garden Edging
- · Landscape features

A hard-wearing product ideal for structural projects, with an outstanding natural appearance.

Installed on fully engineered footings to provide long service life.

LANDSCAPING

LANDSCAPING

MEMORIALS, GARDENS & SCHOOL SIGNS



We offer a wide range of products and services including:

- · ANZAC Memorials
- · Student / Teacher Memorials
- Gardens
- · Sandstone Signs

Our in-house design team will work with you from start to finish.







PLAYGROUNDS, NATURE PLAY & CREEK PLAY





Outdoor play improves all aspects of a child's:

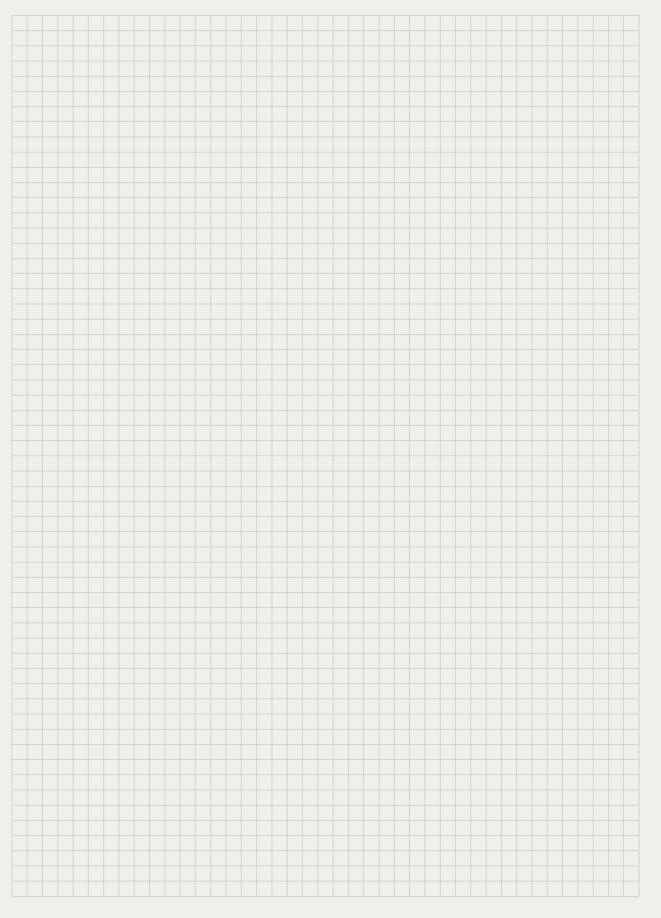
- · Physical Development
- · Cognitive Development
- · Social Development
- · Emotional Development

Perfect for an unused area or playground upgrade.









SCULLY

OUTDOOR DESIGNS

SCULLY OUTDOOR DESIGNS AUSTRALIA PTY LTD

ABN: 12 165 652 504

HEAD OFFICE

Unit 7D, 1-3 Endeavour Road Caringbah NSW 2229 P: 02 9531 4166 F: 02 9531 6699

POSTAL ADDRESS

PO Box 2074 Caringbah NSW 2229

ENQUIRIES

Shane Scully M: 0409 521 409

E: info@scully.net.au

@scullyoutdoor facebook.com/scullyoutdoor





@scullyoutdoor instagram.com/scullyoutdoor